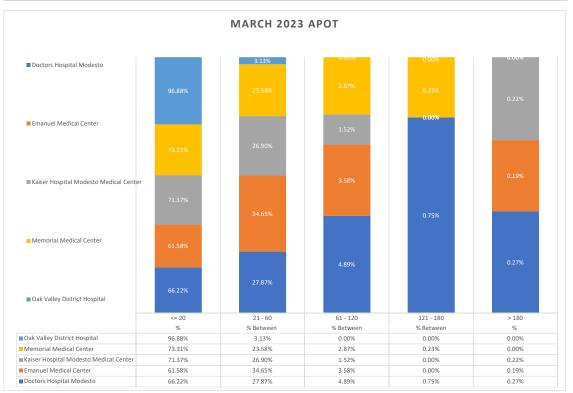
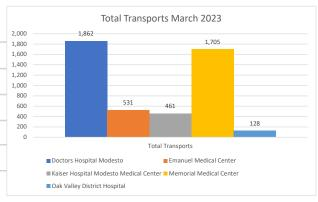
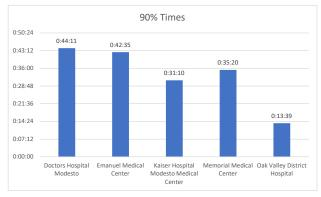
## **Stanislaus OES APOT**

Date Range: 03/01/2023 to 03/31/2023 **Provider(s):** AMR, Patterson, Oak Valley, Westside

Destination	90th %	Total Transports	Total	%	Total Between	% Between	Total Between	% Between	Total Between	% Between	Total	%	
			<= 20	<= 20	21 - 60	21 - 60	61 - 120	61 - 120	121 - 180	121 - 180	> 180	> 180	
Doctors Hospital Modesto	0:44:11	1,862	1,233	66.22%	519	27.87%	91	4.89%	14	0.75%	5	0.27%	
Emanuel Medical Center	0:42:35	531	327	61.58%	184	34.65%	19	3.58%	0	0.00%	1	0.19%	
Kaiser Hospital Modesto Medical Center	0:31:10	461	329	71.37%	124	26.90%	7	1.52%	0	0.00%	1	0.22%	
Memorial Medical Center	0:35:20	1,705	1,250	73.31%	402	23.58%	49	2.87%	4	0.23%	0	0.00%	
Oak Valley District Hospital	0:13:39	128	124	96.88%	4	3.13%	0	0.00%	0	0.00%	0	0.00%	
Stanislaus OES Totals	0:38:17	4,687	3,263	69.62%	1,233	26.31%	166	3.54%	18	0.38%	7	0.15%	







• 90th % is the response time for 9 out of 10 calls.