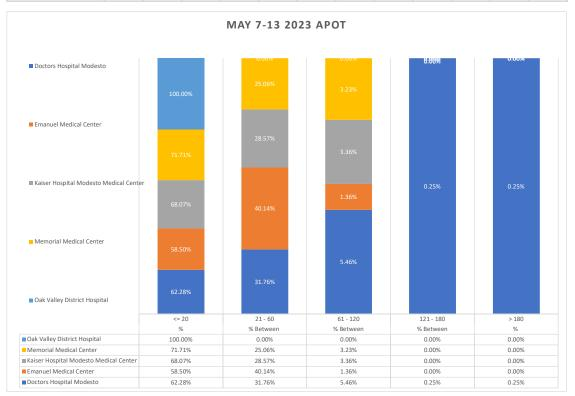
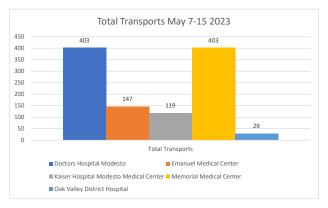
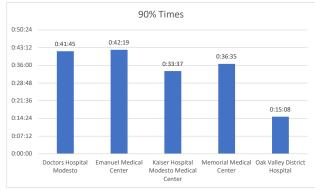
Stanislaus OES APOT

Date Range: 05/07/2023 to 05/13/2023 **Provider(s):** AMR, Patterson, Oak Valley, Westside

| Destination | 90th % | Total Transports | Total | % | Total Between | % Between | Total Between | % Between | Total Between | % Between | Total | % |
|---|---------|---------------------|-------|---------|------------------|-----------|------------------|-----------|------------------|-----------|-------|-------|
| | | | <= 20 | <= 20 | 21 - 60 | 21 - 60 | 61 - 120 | 61 - 120 | 121 - 180 | 121 - 180 | > 180 | > 180 |
| <u>Doctors Hospital Modesto</u> | 0:41:45 | 403 | 251 | 62.28% | 128 | 31.76% | 22 | 5.46% | 1 | 0.25% | 1 | 0.25% |
| Emanuel Medical Center | 0:42:19 | 147 | 86 | 58.50% | 59 | 40.14% | 2 | 1.36% | 0 | 0.00% | 0 | 0.00% |
| Kaiser Hospital Modesto Medical Center | 0:33:37 | 119 | 81 | 68.07% | 34 | 28.57% | 4 | 3.36% | 0 | 0.00% | 0 | 0.00% |
| Memorial Medical Center | 0:36:35 | 403 | 289 | 71.71% | 101 | 25.06% | 13 | 3.23% | 0 | 0.00% | 0 | 0.00% |
| Oak Valley District Hospital | 0:15:08 | 29 | 29 | 100.00% | 0 | 0.00% | 0 | 0.00% | 0 | 0.00% | 0 | 0.00% |
| Stanislaus OES Total | 0:39:03 | 1,101 | 736 | 66.85% | 322 | 29.25% | 41 | 3.72% | 1 | 0.09% | 1 | 0.09% |







• 90th % is the response time for 9 out of 10 calls.