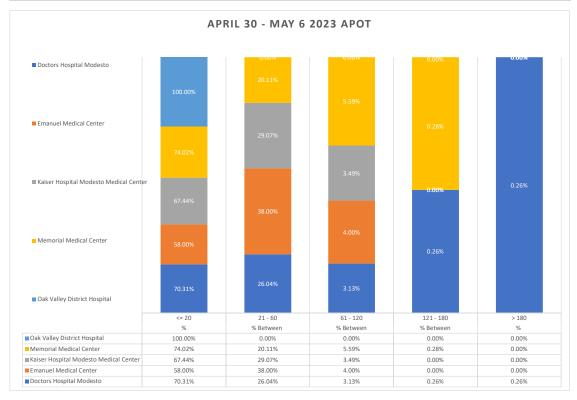
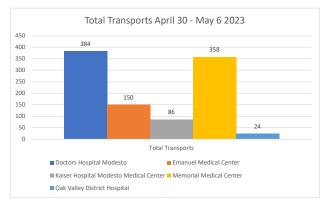
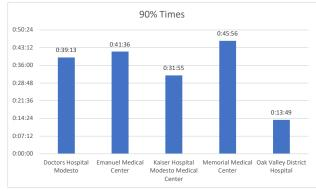
Stanislaus OES APOT

Date Range: 04/30/2023 to 05/06/2023 **Provider(s):** AMR, Patterson, Oak Valley, Westside

Destination	90th %	Total Transports	Total	%	Total Between	% Between	Total Between	% Between	Total Between	% Between	Total	%
			<= 20	<= 20	21 - 60	21 - 60	61 - 120	61 - 120	121 - 180	121 - 180	> 180	> 180
Doctors Hospital Modesto	0:39:13	384	270	70.31%	100	26.04%	12	3.13%	1	0.26%	1	0.26%
Emanuel Medical Center	0:41:36	150	87	58.00%	57	38.00%	6	4.00%	0	0.00%	0	0.00%
Kaiser Hospital Modesto Medical Center	0:31:55	86	58	67.44%	25	29.07%	3	3.49%	0	0.00%	0	0.00%
Memorial Medical Center	0:45:56	358	265	74.02%	72	20.11%	20	5.59%	1	0.28%	0	0.00%
Oak Valley District Hospital	0:13:49	24	24	100.00%	0	0.00%	0	0.00%	0	0.00%	0	0.00%
Stanislaus OES Total	0:38:44	1,002	704	70.26%	254	25.35%	41	4.09%	2	0.20%	1	0.10%







• 90th % is the response time for 9 out of 10 calls.