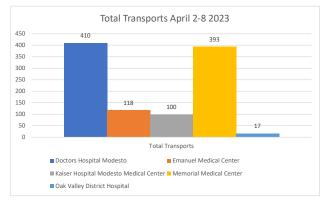
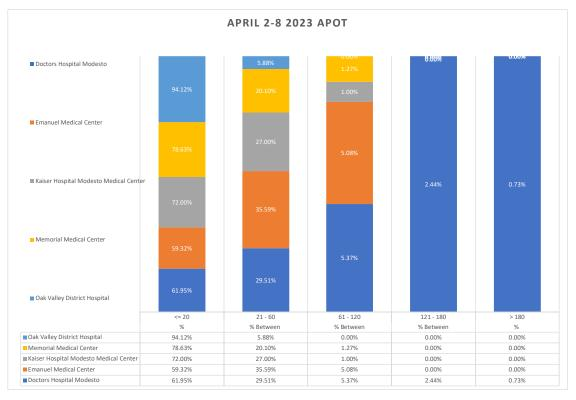
## **Stanislaus OES APOT**

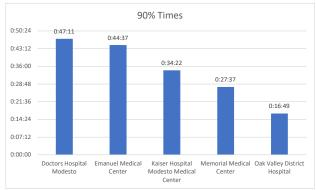
Date Range: 04/02/2023 to 04/08/2023

Provider(s): AMR, Patterson, Oak Valley, Westside

| Destination                               | 90th %  | Total<br>Transports | Total | %      | Total<br>Between | % Between | Total<br>Between | % Between | Total<br>Between | % Between | Total | %     |
|---|---------|---------------------|-------|--------|------------------|-----------|------------------|-----------|------------------|-----------|-------|-------|
|   |         |                     | <= 20 | <= 20  | 21 - 60          | 21 - 60   | 61 - 120         | 61 - 120  | 121 - 180        | 121 - 180 | > 180 | > 180 |
| Doctors Hospital Modesto                  | 0:47:11 | 410                 | 254   | 61.95% | 121              | 29.51%    | 22               | 5.37%     | 10               | 2.44%     | 3     | 0.73% |
| Emanuel Medical Center                    | 0:44:37 | 118                 | 70    | 59.32% | 42               | 35.59%    | 6                | 5.08%     | 0                | 0.00%     | 0     | 0.00% |
| Kaiser Hospital Modesto<br>Medical Center | 0:34:22 | 100                 | 72    | 72.00% | 27               | 27.00%    | 1                | 1.00%     | 0                | 0.00%     | 0     | 0.00% |
| Memorial Medical Center                   | 0:27:37 | 393                 | 309   | 78.63% | 79               | 20.10%    | 5                | 1.27%     | 0                | 0.00%     | 0     | 0.00% |
| Oak Valley District Hospital              | 0:16:49 | 17                  | 16    | 94.12% | 1                | 5.88%     | 0                | 0.00%     | 0                | 0.00%     | 0     | 0.00% |
| Stanislaus OES Total                      | 0:36:52 | 1,038               | 721   | 69.46% | 270              | 26.01%    | 34               | 3.28%     | 10               | 0.96%     | 3     | 0.29% |







<sup>• 90</sup>th % is the response time for 9 out of 10 calls.