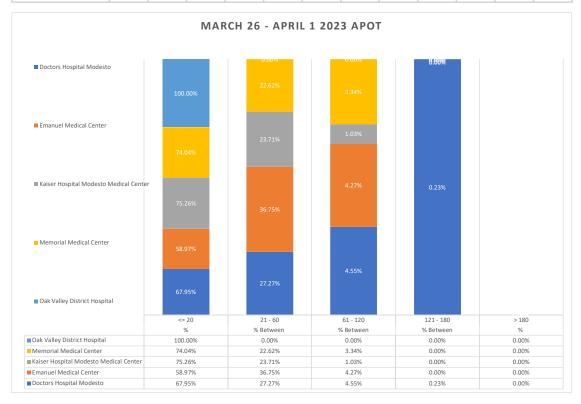
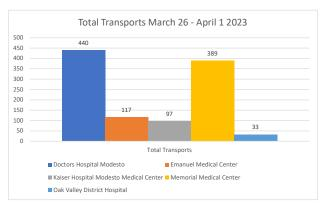
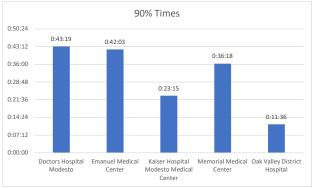
Stanislaus OES APOT

Date Range: 03/26/2023 to 04/01/2023 **Provider(s):** AMR, Patterson, Oak Valley, Westside

Destination	90th %	Total Transports	Total	%	Total Between	% Between	Total Between	% Between	Total Between	% Between	Total	%
			<= 20	<= 20	21 - 60	21 - 60	61 - 120	61 - 120	121 - 180	121 - 180	> 180	> 180
<u>Doctors Hospital Modesto</u>	0:43:19	440	299	67.95%	120	27.27%	20	4.55%	1	0.23%	0	0.00%
Emanuel Medical Center	0:42:03	117	69	58.97%	43	36.75%	5	4.27%	0	0.00%	0	0.00%
<u>Kaiser Hospital Modesto</u> <u>Medical Center</u>	0:23:15	97	73	75.26%	23	23.71%	1	1.03%	0	0.00%	0	0.00%
Memorial Medical Center	0:36:18	389	288	74.04%	88	22.62%	13	3.34%	0	0.00%	0	0.00%
Oak Valley District Hospital	0:11:36	33	33	100.00%	0	0.00%	0	0.00%	0	0.00%	0	0.00%
Stanislaus OES Total	0:36:27	1,076	762	70.82%	274	25.46%	39	3.62%	1	0.09%	0	0.00%







• 90th % is the response time for 9 out of 10 calls.