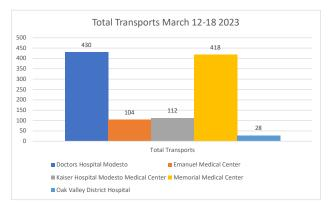
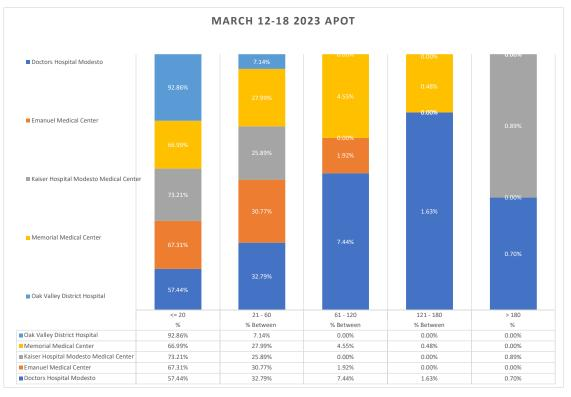
Stanislaus OES APOT

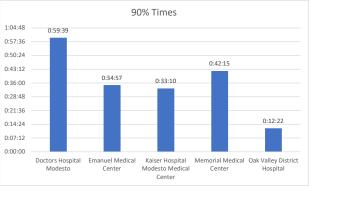
Date Range: 03/12/2023 to 03/18/2023

Provider(s): AMR, Patterson, Oak Valley, Westside

Destination	90th %	Total Transports	Total	%	Total Between	% Between	Total Between	% Between	Total Between	% Between	Total	%
			<= 20	<= 20	21 - 60	21 - 60	61 - 120	61 - 120	121 - 180	121 - 180	> 180	> 180
Doctors Hospital Modesto	0:59:39	430	247	57.44%	141	32.79%	32	7.44%	7	1.63%	3	0.70%
Emanuel Medical Center	0:34:57	104	70	67.31%	32	30.77%	2	1.92%	0	0.00%	0	0.00%
Kaiser Hospital Modesto Medical Center	0:33:10	112	82	73.21%	29	25.89%	0	0.00%	0	0.00%	1	0.89%
Memorial Medical Center	0:42:15	418	280	66.99%	117	27.99%	19	4.55%	2	0.48%	0	0.00%
Oak Valley District Hospital	0:12:22	28	26	92.86%	2	7.14%	0	0.00%	0	0.00%	0	0.00%
Stanislaus OES Total	0:43:37	1,092	705	64.56%	321	29.40%	53	4.85%	9	0.82%	4	0.37%







^{• 90}th % is the response time for 9 out of 10 calls.