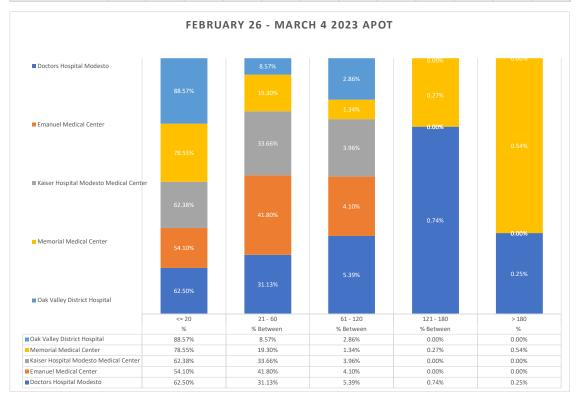
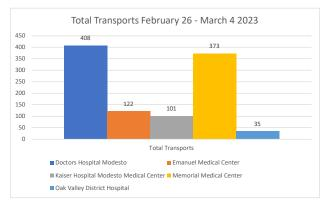
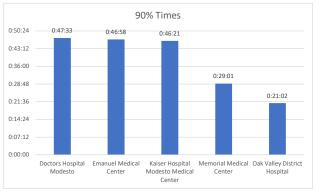
Stanislaus OES APOT

Date Range: 02/26/2023 to 03/04/2023 **Provider(s):** AMR, Patterson, Oak Valley, Westside

Destination	90th %	Total Transports	Total	%	Total Between	% Between	Total Between	% Between	Total Between	% Between	Total	%
			<= 20	<= 20	21 - 60	21 - 60	61 - 120	61 - 120	121 - 180	121 - 180	> 180	> 180
Doctors Hospital Modesto	0:47:33	408	255	62.50%	127	31.13%	22	5.39%	3	0.74%	1	0.25%
Emanuel Medical Center	0:46:58	122	66	54.10%	51	41.80%	5	4.10%	0	0.00%	0	0.00%
Kaiser Hospital Modesto Medical Center	0:46:21	101	63	62.38%	34	33.66%	4	3.96%	0	0.00%	0	0.00%
Memorial Medical Center	0:29:01	373	293	78.55%	72	19.30%	5	1.34%	1	0.27%	2	0.54%
Oak Valley District Hospital	0:21:02	35	31	88.57%	3	8.57%	1	2.86%	0	0.00%	0	0.00%
Stanislaus OES Total	0:42:03	1,039	708	68.14%	287	27.62%	37	3.56%	4	0.38%	3	0.29%







• 90th % is the response time for 9 out of 10 calls.