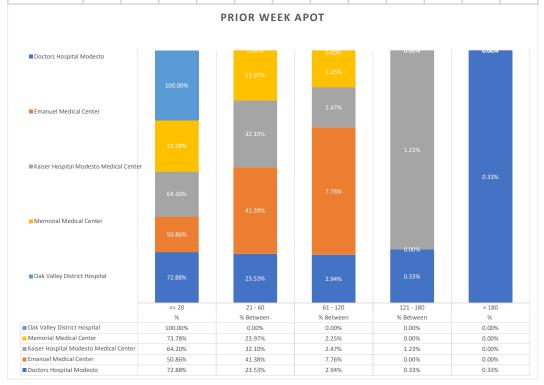
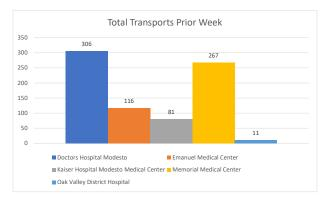
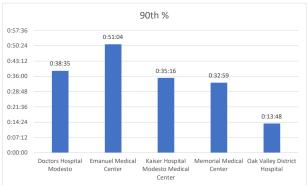
## **Stanislaus OES APOT**

Date Range:10/23/2022 to 10/29/2022 **Provider(s):** AMR, Patterson, Oak Valley, Westside

Destination	90th %	Total Transports	Total	%	Total Between	% Between	Total Between	% Between	Total Between	% Between	Total	%
			<= 20	<= 20	21 - 60	21 - 60	61 - 120	61 - 120	121 - 180	121 - 180	> 180	> 180
Doctors Hospital Modesto	0:38:35	306	223	72.88%	72	23.53%	9	2.94%	1	0.33%	1	0.33%
Emanuel Medical Center	0:51:04	116	59	50.86%	48	41.38%	9	7.76%	0	0.00%	0	0.00%
Kaiser Hospital  Modesto Medical  Center	0:35:16	81	52	64.20%	26	32.10%	2	2.47%	1	1.23%	0	0.00%
Memorial Medical Center	0:32:59	267	197	73.78%	64	23.97%	6	2.25%	0	0.00%	0	0.00%
Oak Valley District Hospital	0:13:48	11	11	100.00%	0	0.00%	0	0.00%	0	0.00%	0	0.00%
Stanislaus OES Total	0:39:00	781	542	69.40%	210	26.89%	26	3.33%	2	0.26%	1	0.13%







• 90th % is the response time for 9 out of 10 calls.