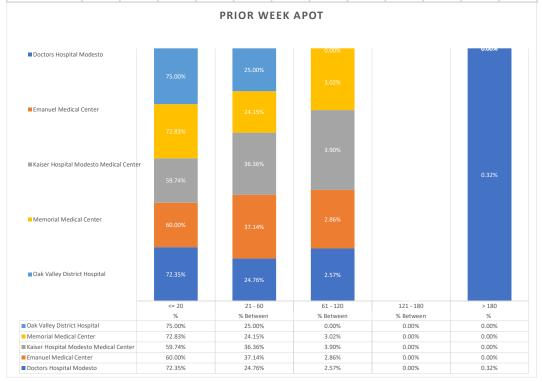
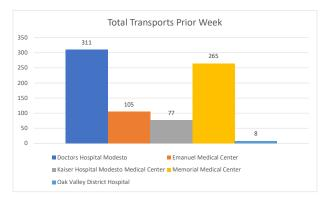
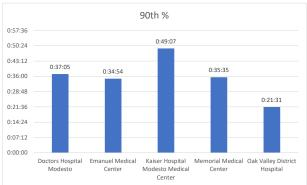
Stanislaus OES APOT

Date Range:10/02/2022 to 10/08/2022 **Provider(s):** AMR, Patterson, Oak Valley, Westside

Destination	90th %	Total Transports	Total	%	Total Between	% Between	Total Between	% Between	Total Between	% Between	Total	%
			<= 20	<= 20	21 - 60	21 - 60	61 - 120	61 - 120	121 - 180	121 - 180	> 180	> 180
Doctors Hospital Modesto	0:37:05	311	225	72.35%	77	24.76%	8	2.57%	0	0.00%	1	0.32%
Emanuel Medical Center	0:34:54	105	63	60.00%	39	37.14%	3	2.86%	0	0.00%	0	0.00%
Kaiser Hospital Modesto Medical Center	0:49:07	77	46	59.74%	28	36.36%	3	3.90%	0	0.00%	0	0.00%
Memorial Medical Center	0:35:35	265	193	72.83%	64	24.15%	8	3.02%	0	0.00%	0	0.00%
Oak Valley District Hospital	0:21:31	8	6	75.00%	2	25.00%	0	0.00%	0	0.00%	0	0.00%
Stanislaus OES Total	0:37:00	766	533	69.58%	210	27.42%	22	2.87%	0	0.00%	1	0.13%







• 90th % is the response time for 9 out of 10 calls.