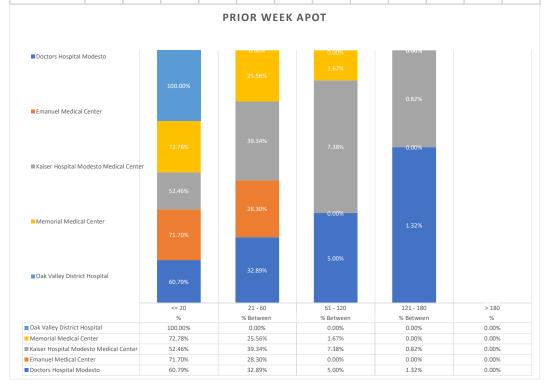
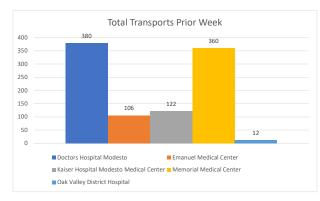
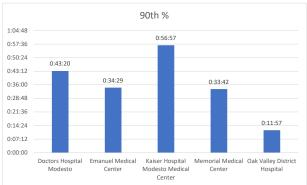
Stanislaus OES APOT

Date Range:09/18/2022 to 09/24/2022 **Provider(s):** AMR, Patterson, Oak Valley, Westside

Destination	90th %	Total Transports	Total	%	Total Between	% Between	Total Between	% Between	Total Between	% Between	Total	%
			<= 20	<= 20	21 - 60	21 - 60	61 - 120	61 - 120	121 - 180	121 - 180	> 180	> 180
Doctors Hospital Modesto	0:43:20	380	231	60.79%	125	32.89%	19	5.00%	5	1.32%	0	0.00%
Emanuel Medical Center	0:34:29	106	76	71.70%	30	28.30%	0	0.00%	0	0.00%	0	0.00%
Kaiser Hospital Modesto Medical Center	0:56:57	122	64	52.46%	48	39.34%	9	7.38%	1	0.82%	0	0.00%
Memorial Medical Center	0:33:42	360	262	72.78%	92	25.56%	6	1.67%	0	0.00%	0	0.00%
Oak Valley District Hospital	0:11:57	12	12	100.00%	0	0.00%	0	0.00%	0	0.00%	0	0.00%
Stanislaus OES Total	0:39:11	980	645	65.82%	295	30.10%	34	3.47%	6	0.61%	0	0.00%







• 90th % is the response time for 9 out of 10 calls.