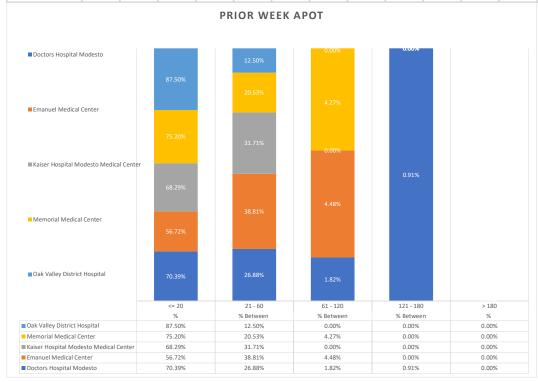
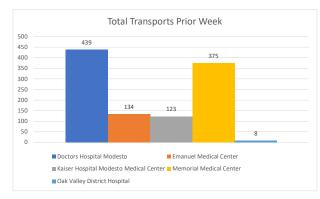
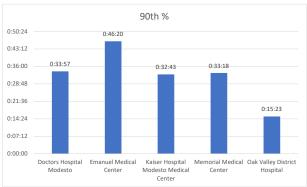
Stanislaus OES APOT

Date Range:09/04/2022 to 09/10/2022 **Provider(s):** AMR, Patterson, Oak Valley, Westside

Destination	90th %	Total Transports	Total	%	Total Between	% Between	Total Between	% Between	Total Between	% Between	Total	%
			<= 20	<= 20	21 - 60	21 - 60	61 - 120	61 - 120	121 - 180	121 - 180	> 180	> 180
Doctors Hospital Modesto	0:33:57	439	309	70.39%	118	26.88%	8	1.82%	4	0.91%	0	0.00%
Emanuel Medical Center	0:46:20	134	76	56.72%	52	38.81%	6	4.48%	0	0.00%	0	0.00%
Kaiser Hospital Modesto Medical Center	0:32:43	123	84	68.29%	39	31.71%	0	0.00%	0	0.00%	0	0.00%
Memorial Medical Center	0:33:18	375	282	75.20%	77	20.53%	16	4.27%	0	0.00%	0	0.00%
Oak Valley District Hospital	0:15:23	8	7	87.50%	1	12.50%	0	0.00%	0	0.00%	0	0.00%
Stanislaus OES Total	0:35:03	1,079	758	70.25%	287	26.60%	30	2.78%	4	0.37%	0	0.00%







• 90th % is the response time for 9 out of 10 calls.