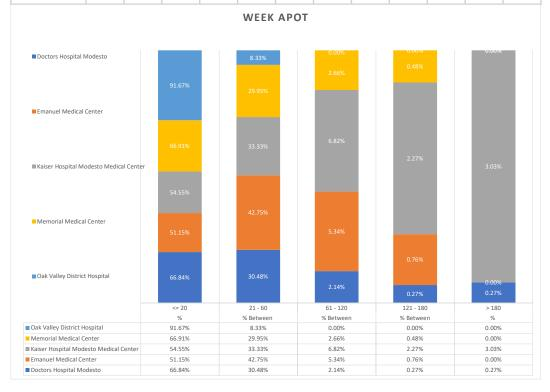
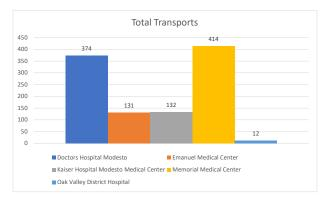
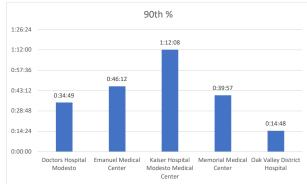
## **Stanislaus OES APOT**

Date Range:12/25/2022 to 12/31/2022 **Provider(s):** AMR, Patterson, Oak Valley, Westside

| Destination                            | 90th %  | Total<br>Transports | Total | %      | Total<br>Between | % Between | Total<br>Between | % Between | Total<br>Between | % Between | Total | %     |
|--|---------|---------------------|-------|--------|------------------|-----------|------------------|-----------|------------------|-----------|-------|-------|
|  |         |                     | <= 20 | <= 20  | 21 - 60          | 21 - 60   | 61 - 120         | 61 - 120  | 121 - 180        | 121 - 180 | > 180 | > 180 |
| Doctors Hospital Modesto               | 0:34:49 | 374                 | 250   | 66.84% | 114              | 30.48%    | 8                | 2.14%     | 1                | 0.27%     | 1     | 0.27% |
| Emanuel Medical Center                 | 0:46:12 | 131                 | 67    | 51.15% | 56               | 42.75%    | 7                | 5.34%     | 1                | 0.76%     | 0     | 0.00% |
| Kaiser Hospital Modesto Medical Center | 1:12:08 | 132                 | 72    | 54.55% | 44               | 33.33%    | 9                | 6.82%     | 3                | 2.27%     | 4     | 3.03% |
| Memorial Medical Center                | 0:39:57 | 414                 | 277   | 66.91% | 124              | 29.95%    | 11               | 2.66%     | 2                | 0.48%     | 0     | 0.00% |
| Oak Valley District<br>Hospital        | 0:14:48 | 12                  | 11    | 91.67% | 1                | 8.33%     | 0                | 0.00%     | 0                | 0.00%     | 0     | 0.00% |
| Stanislaus OES Total                   | 0:41:54 | 1,063               | 677   | 63.69% | 339              | 31.89%    | 35               | 3.29%     | 7                | 0.66%     | 5     | 0.47% |







• 90th % is the response time for 9 out of 10 calls.