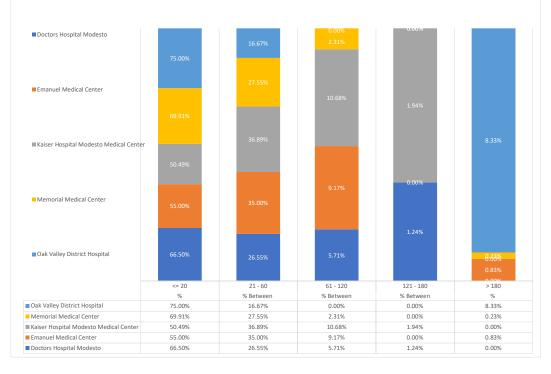
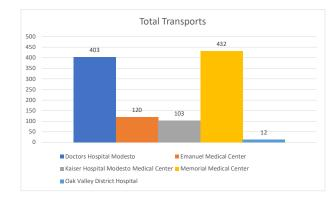
Stanislaus OES APOT

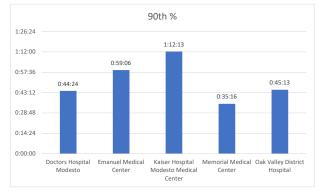
7Date Range:12/18/2022 to 12/24/2022

Provider(s): AMR, Patterson, Oak Valley, Westside

Destination	90th %	Total Transports	Total	%	Total Between	% Between	Total Between	% Between	Total Between	% Between	Total	%
			<= 20	<= 20	21 - 60	21 - 60	61 - 120	61 - 120	121 - 180	121 - 180	> 180	> 180
Doctors Hospital Modesto	0:44:24	403	268	66.50%	107	26.55%	23	5.71%	5	1.24%	0	0.00%
Emanuel Medical Center	0:59:06	120	66	55.00%	42	35.00%	11	9.17%	0	0.00%	1	0.83%
<u>Kaiser Hospital</u> Modesto Medical <u>Center</u>	1:12:13	103	52	50.49%	38	36.89%	11	10.68%	2	1.94%	0	0.00%
<u>Memorial Medical</u> <u>Center</u>	0:35:16	432	302	69.91%	119	27.55%	10	2.31%	0	0.00%	1	0.23%
Oak Valley District Hospital	0:45:13	12	9	75.00%	2	16.67%	0	0.00%	0	0.00%	1	8.33%
Stanislaus OES Total	0:43:44	1,070	697	65.14%	308	28.79%	55	5.14%	7	0.65%	3	0.28%







• 90th % is the response time for 9 out of 10 calls.

WEEK APOT