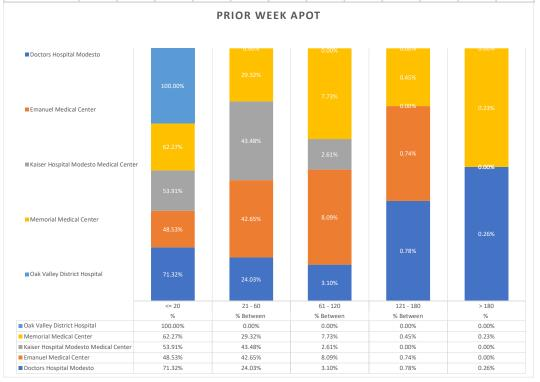
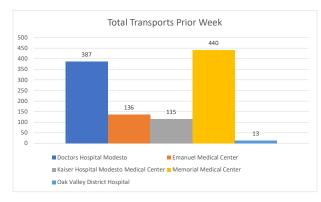
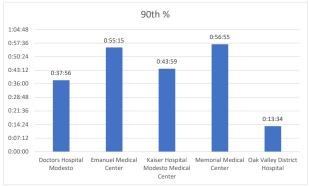
## **Stanislaus OES APOT**

7Date Range:12/11/2022 to 12/17/2022 **Provider(s):** AMR, Patterson, Oak Valley, Westside

Destination	90th %	Total Transports	Total	%	Total Between	% Between	Total Between	% Between	Total Between	% Between	Total	%
			<= 20	<= 20	21 - 60	21 - 60	61 - 120	61 - 120	121 - 180	121 - 180	> 180	> 180
Doctors Hospital Modesto	0:37:56	387	276	71.32%	93	24.03%	12	3.10%	3	0.78%	1	0.26%
Emanuel Medical Center	0:55:15	136	66	48.53%	58	42.65%	11	8.09%	1	0.74%	0	0.00%
Kaiser Hospital Modesto Medical Center	0:43:59	115	62	53.91%	50	43.48%	3	2.61%	0	0.00%	0	0.00%
Memorial Medical Center	0:56:55	440	274	62.27%	129	29.32%	34	7.73%	2	0.45%	1	0.23%
Oak Valley District Hospital	0:13:34	13	13	100.00%	0	0.00%	0	0.00%	0	0.00%	0	0.00%
Stanislaus OES Total	0:47:06	1,091	691	63.34%	330	30.25%	60	5.50%	6	0.55%	2	0.18%







• 90th % is the response time for 9 out of 10 calls.